School Quality Survey for Parents: Frontier Elementary

Results

2021-2022 School Year





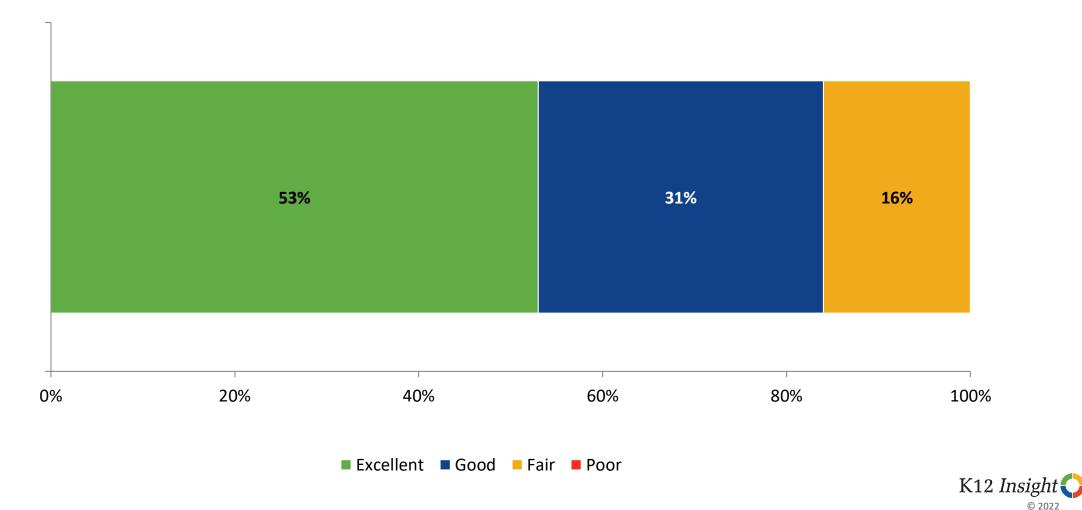
Participation

Responding Group	Number of Invitations Delivered (NMax)	Number of Responses (N)	Response Rate	Public Access Link Responses	Total Responses
Parents		32		32	64



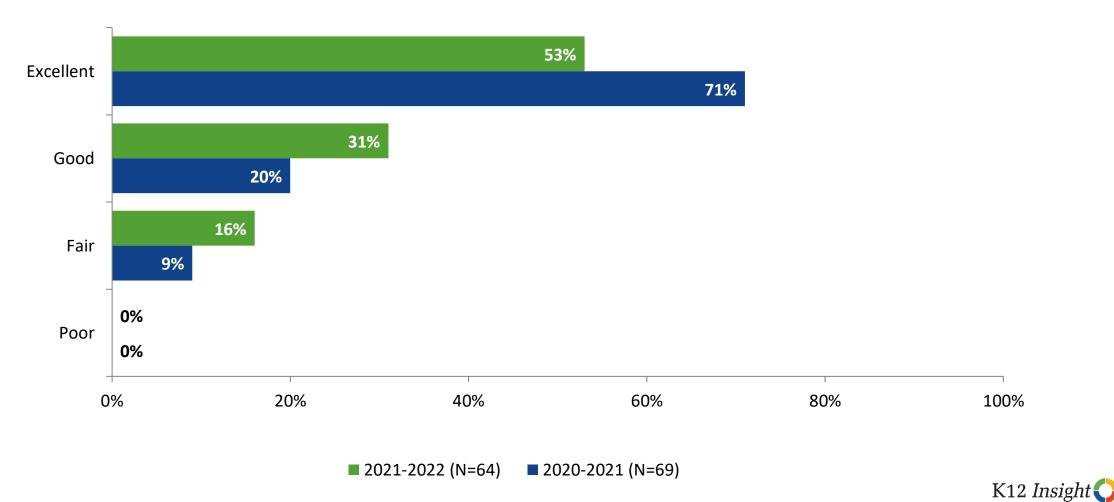
Overall Quality

How would you rate the overall quality of your child's school? (N=64)



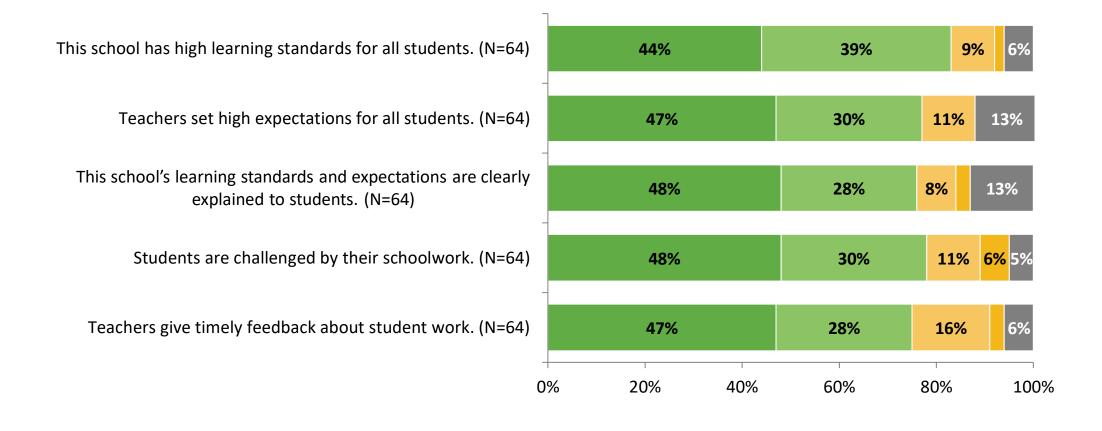
Overall Quality: Comparison Over Time

How would you rate the overall quality of your child's school?



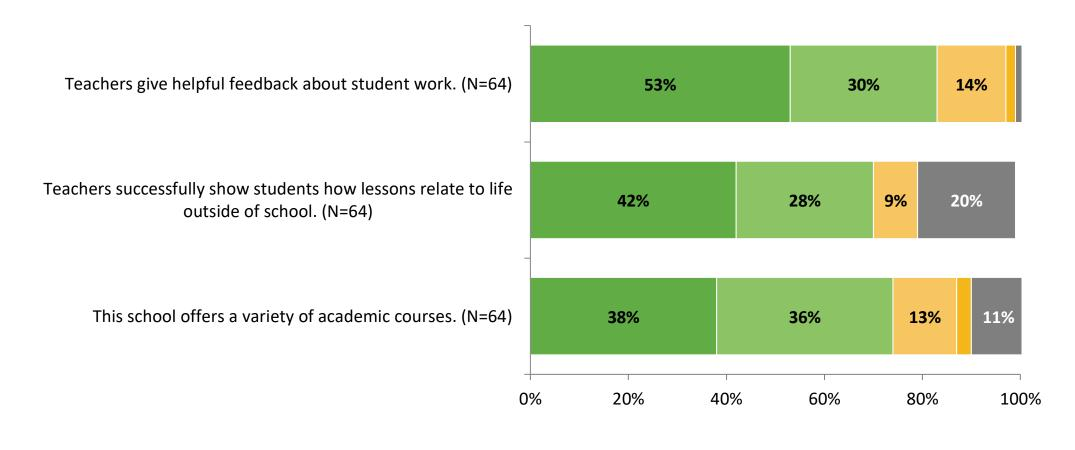
© 2022

Academic Support





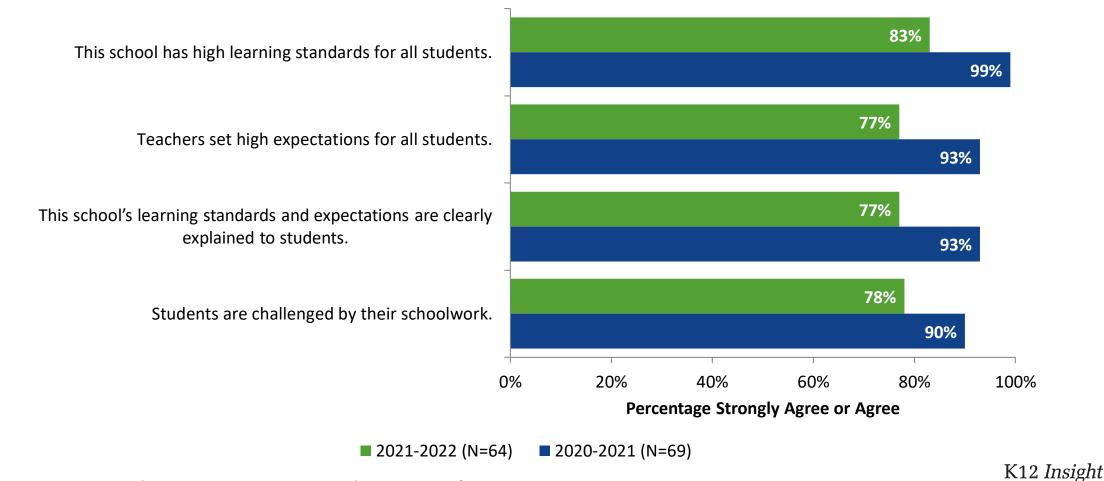
Academic Support (Continued)





Academic Support: Comparison Over Time

How strongly do you agree or disagree with the following statements?

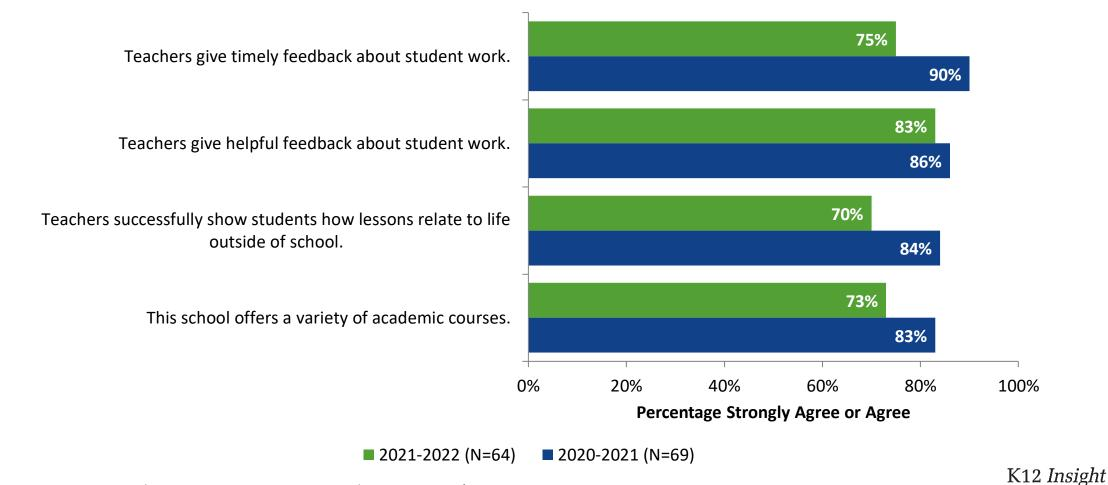


Answer options: Strongly Agree, Agree, Disagree, Strongly DIsagree, Don't Know

7

Academic Support: Comparison Over Time (Continued)

How strongly do you agree or disagree with the following statements?



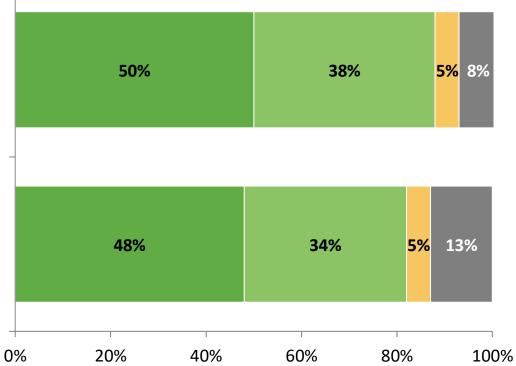
⁸ Answer options: Strongly Agree, Agree, Disagree, Strongly DIsagree, Don't Know

Student Support

How strongly do you agree or disagree with the following statements?

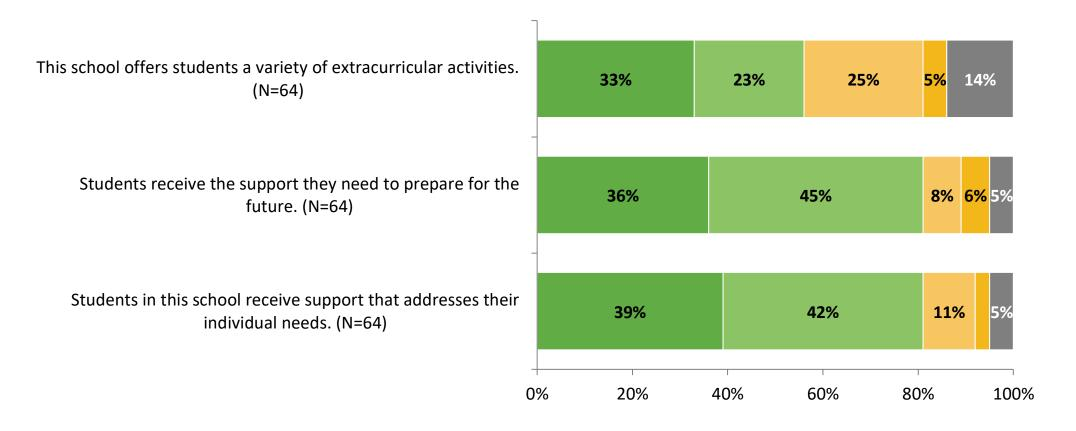
There is a teacher, counselor, or other staff member to whom a student can go for help with a school problem. (N=64)

There is a teacher, counselor, or other staff member to whom a student can go for help with a personal problem. (N=64)



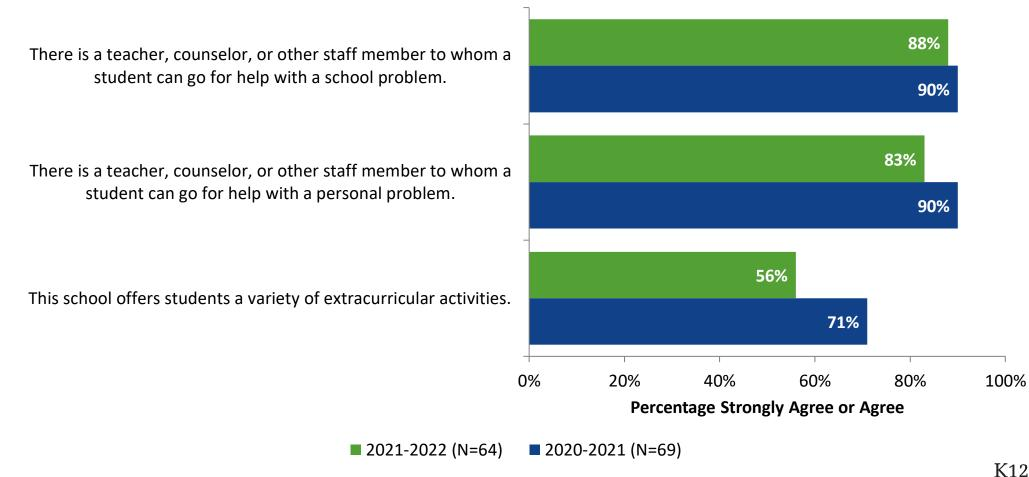


Student Support (Continued)





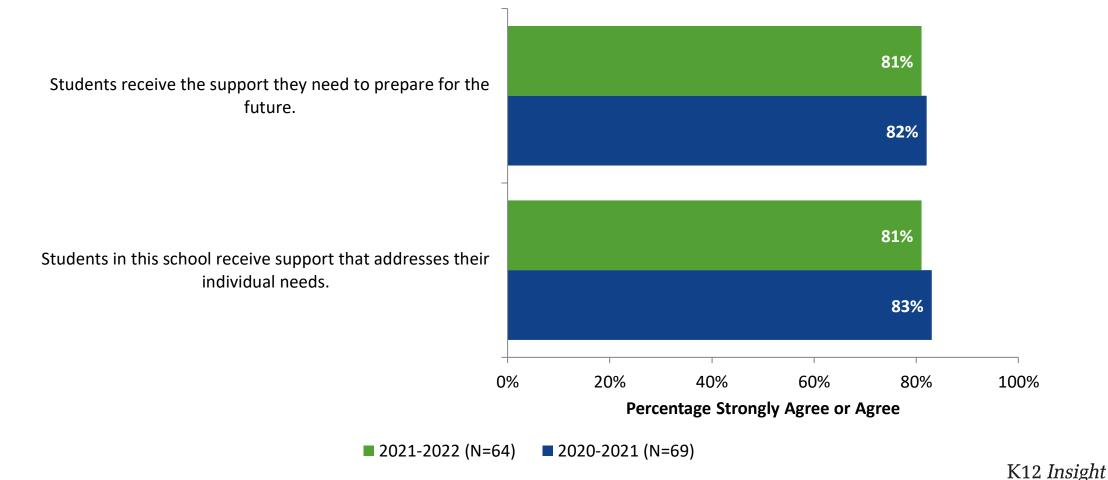
Student Support: Comparison Over Time





Student Support: Comparison Over Time (Continued)

How strongly do you agree or disagree with the following statements?

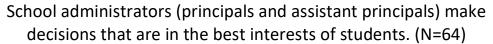


© 2022

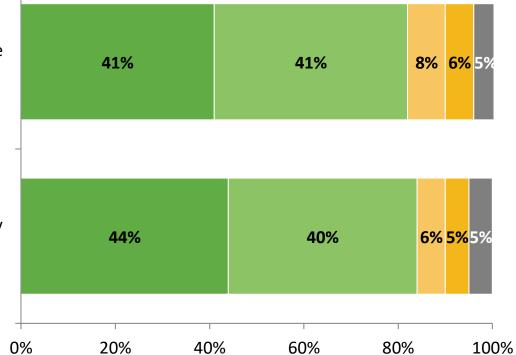
¹² Answer options: Strongly Agree, Agree, Disagree, Strongly DIsagree, Don't Know

School Leadership

How strongly do you agree or disagree with the following statements?

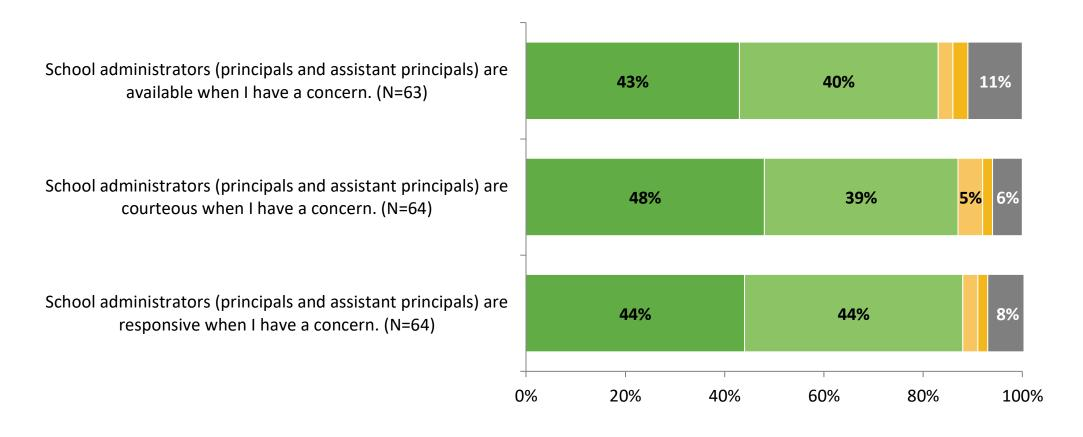


School administrators (principals and assistant principals) clearly communicate the school's mission and vision. (N=63)





School Leadership (Continued)



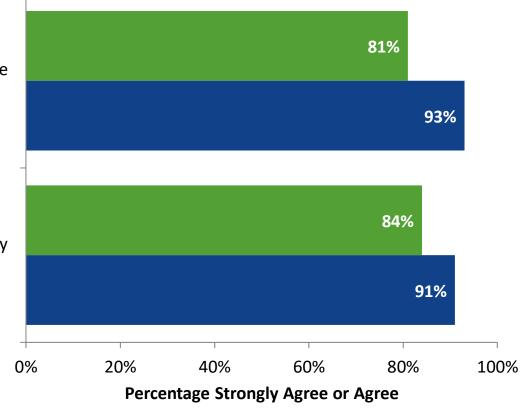


School Leadership: Comparison Over Time

How strongly do you agree or disagree with the following statements?

School administrators (principals and assistant principals) make decisions that are in the best interests of students.

School administrators (principals and assistant principals) clearly communicate the school's mission and vision.

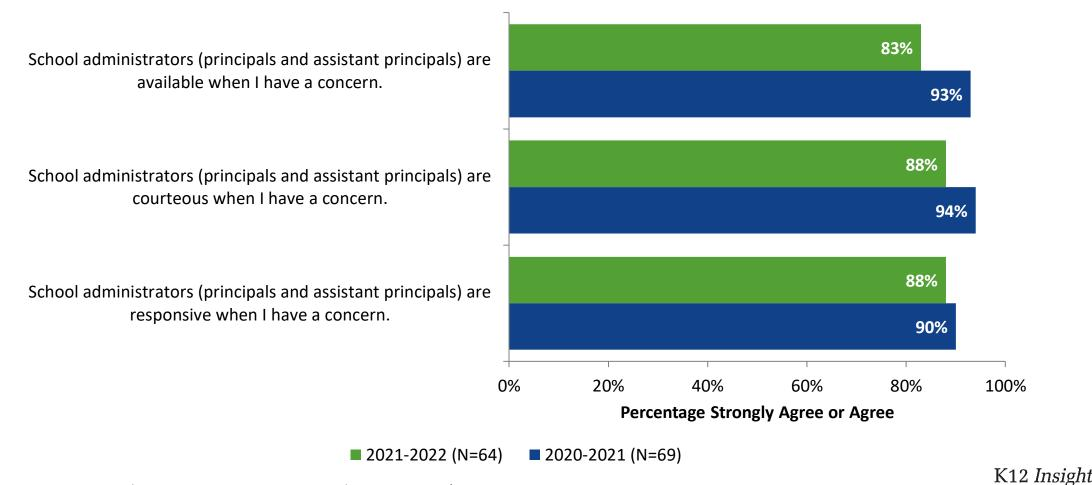


■ 2021-2022 (N=64)

2020-2021 (N=69)

¹⁵ Answer options: Strongly Agree, Agree, Disagree, Strongly DIsagree, Don't Know

School Leadership: Comparison Over Time (Continued)





Family Involvement

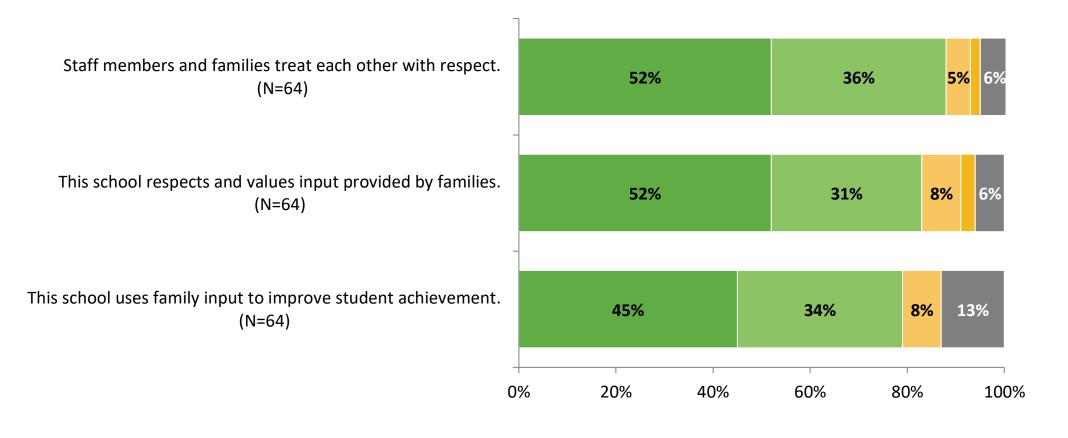
How strongly do you agree or disagree with the following statements?

Families are informed about virtual and/or in-person schoolsponsored activities, such as tutoring, after-school programs, and student performances. (N=64)

Families are encouraged to attend virtual and/or in-person school-sponsored activities, such as back-to-school night. (N=64)

5, 47% 41% 11% 5, 55% 55% 5% 38% 5% 0% 20% 40% 60% 80% 100%

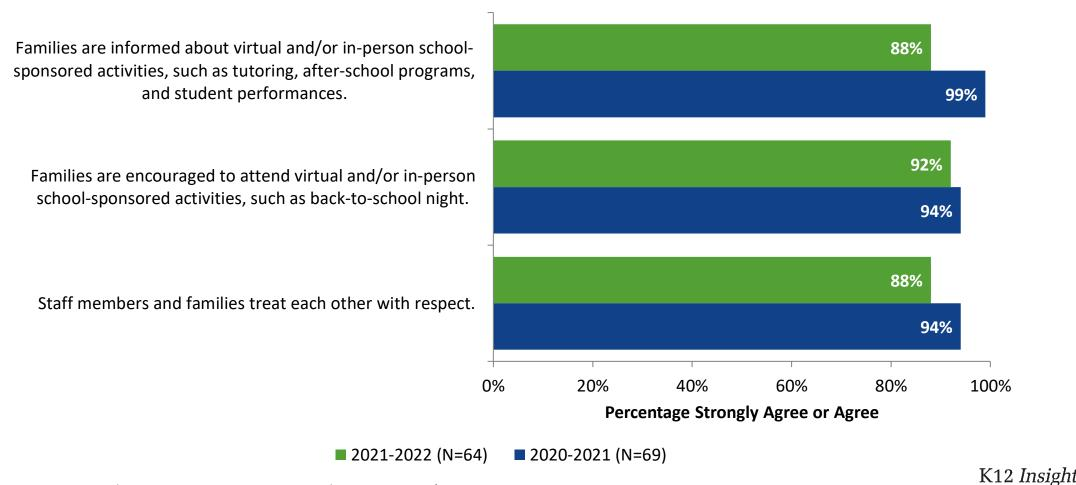
Family Involvement (Continued)





Family Involvement: Comparison Over Time

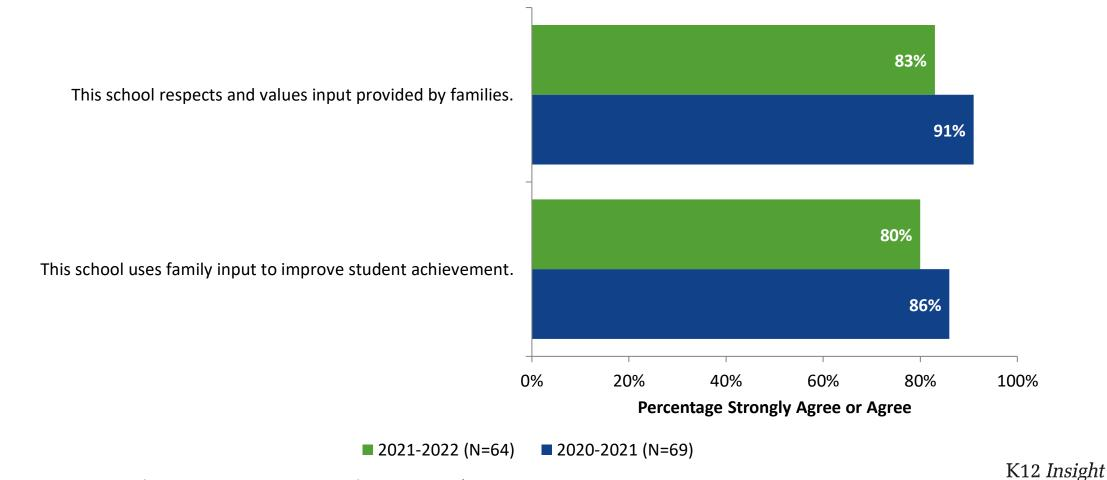
How strongly do you agree or disagree with the following statements?



¹⁹ Answer options: Strongly Agree, Agree, Disagree, Strongly DIsagree, Don't Know

Family Involvement: Comparison Over Time (Continued)

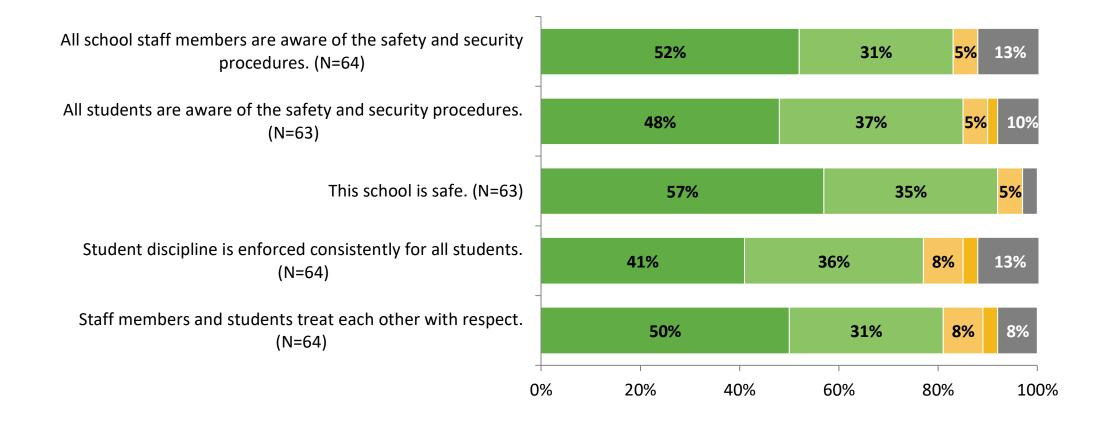
How strongly do you agree or disagree with the following statements?



© 2022

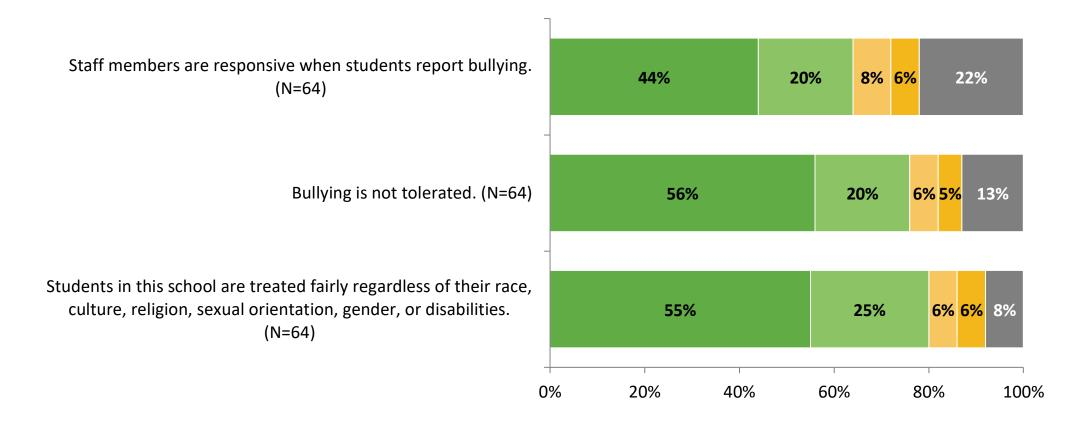
²⁰ Answer options: Strongly Agree, Agree, Disagree, Strongly DIsagree, Don't Know

Safety and Behavior





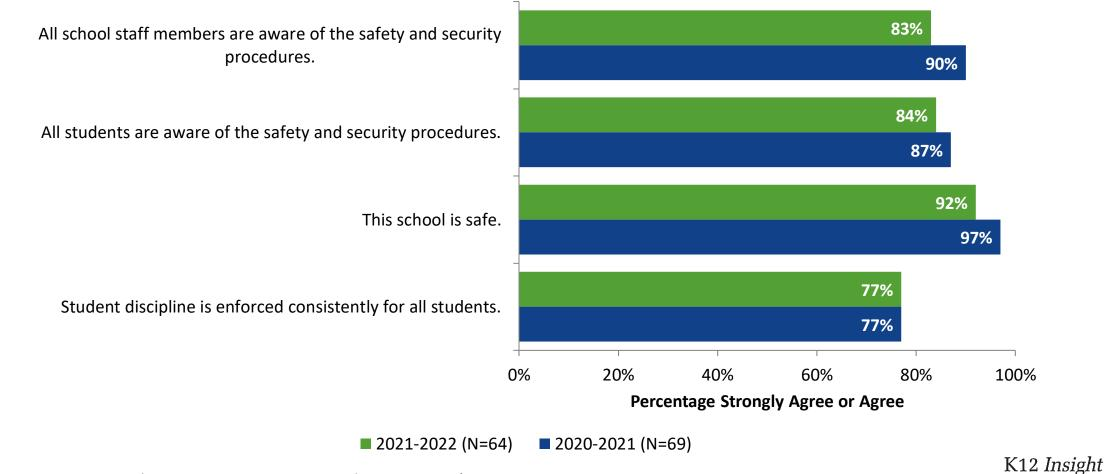
Safety and Behavior (Continued)





Safety and Behavior: Comparison Over Time

How strongly do you agree or disagree with the following statements?

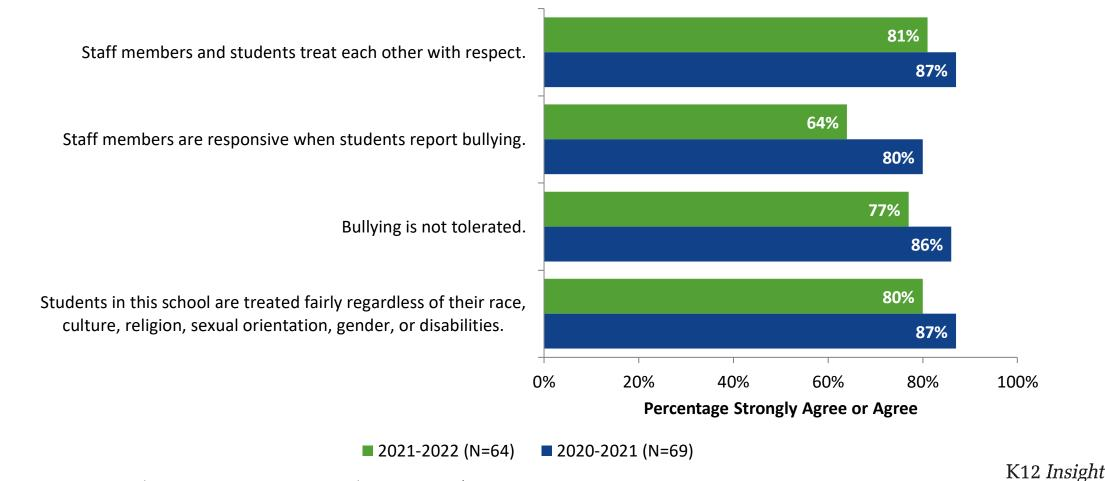


²³ Answer options: Strongly Agree, Agree, Disagree, Strongly Disagree, Don't Know

© 2022

Safety and Behavior: Comparison Over Time (Continued)

How strongly do you agree or disagree with the following statements?



© 2022

²⁴ Answer options: Strongly Agree, Agree, Disagree, Strongly Disagree, Don't Know

Highest Ranking Indicators

Survey Item	Percentage Strongly Agree or Agree (%)	School Climate Topic
Families are encouraged to attend virtual and/or in-person school- sponsored activities, such as back-to-school night.	92%	Family Involvement
This school is safe.	92%	Safety and Behavior
There is a teacher, counselor, or other staff member to whom a student can go for help with a school problem.	88%	Student Support
School administrators (principals and assistant principals) are courteous when I have a concern.	88%	School Leadership
School administrators (principals and assistant principals) are responsive when I have a concern.	88%	School Leadership



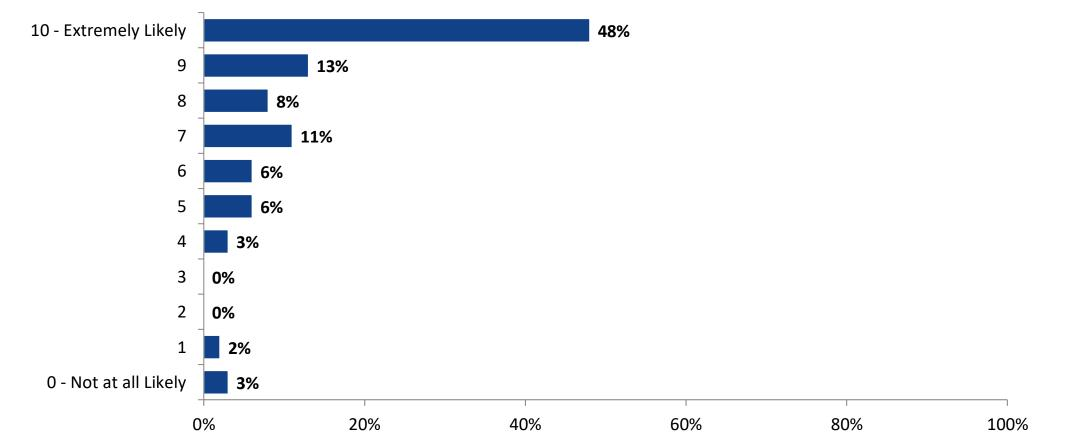
Lowest Ranking Indicators

Survey Item	Percentage Strongly Disagree or Disagree (%)	School Climate Topic
This school offers students a variety of extracurricular activities.	30%	Student Support
Teachers give timely feedback about student work.	19%	Academic Support
Students are challenged by their schoolwork.	17%	Academic Support
Teachers give helpful feedback about student work.	16%	Academic Support
This school offers a variety of academic courses.	16%	Academic Support



Net Promoter Score - School

How likely are you to recommend your child's school to a family member or friend? (N=64)



K12 Insight

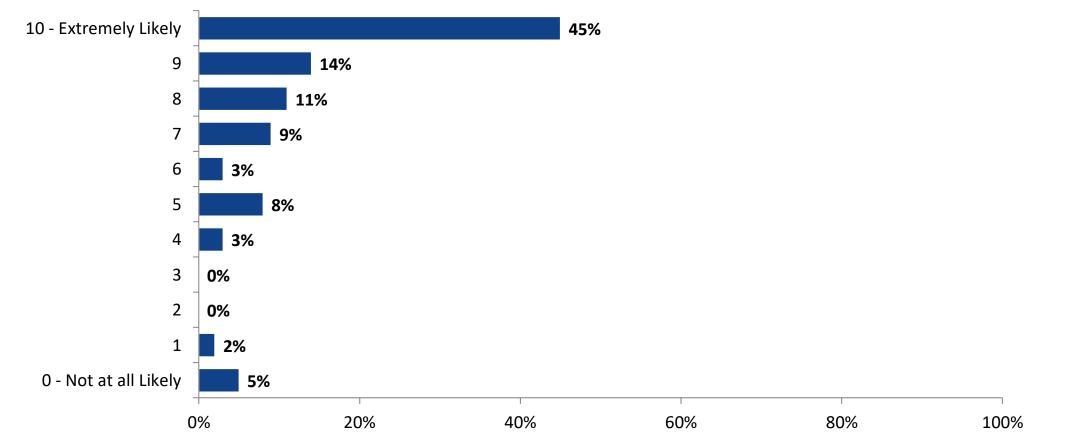
© 2022

Note: The Net Promoter Score (NPS) serves as a proxy for public confidence in the district. It is calculated by subtracting the percentage of detractors (0-6) from promoter (9-10) which gives a value between -100 to 100. A positive score means there are more people promoting the district than detracting from it. Passives (7-8) represent individuals who do not have an unequivocal opinion about their school or district.

27

Net Promoter Score - District

How likely are you to recommend Pinellas County Schools to a family member or friend? (N=64)



K12 Insight

© 2022

Note: The Net Promoter Score (NPS) serves as a proxy for public confidence in the district. It is calculated by subtracting the percentage of detractors (0-6) from promoter (9-10) which gives a value between -100 to 100. A positive score means there are more people promoting the district than detracting from it. Passives (7-8) represent individuals who do not have an unequivocal opinion about their school or district.

28

Grade

Please select your child's grade. (N=55)

Response	Count (N)	Percentage (%)
Pre-K	2	4%
Kindergarten	6	11%
Grade 1	7	13%
Grade 2	19	35%
Grade 3	8	15%
Grade 4	5	9%



Grade (Continued)

Please select your child's grade. (N=55)

Response	Count (N)	Percentage (%)
Grade 5	6	11%
Grade 6	0	0%
Grade 7	0	0%
Grade 8	0	0%



Grade (Continued)

Please select your child's grade. (N=55)

Response	Count (N)	Percentage (%)
Grade 9	1	2%
Grade 10	0	0%
Grade 11	1	2%
Grade 12	0	0%





Follow us on Twitter: @k12insight

www.k12insight.com